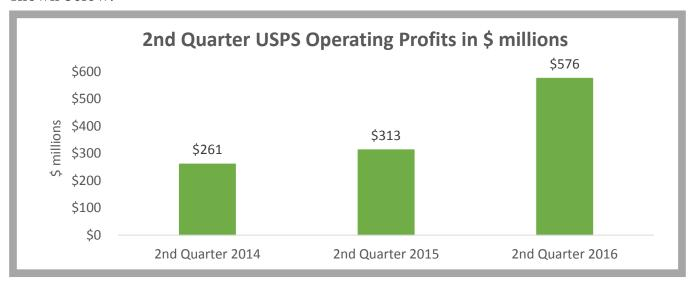
FISCAL 2016 RESULTS – 2nd Quarter

OPERATING PROFITS. The Postal Service had another operating profit for the 2nd quarter of FY 2016 (Jan 2016-Mar 2016), continuing the trend of strong operating profits shown below.

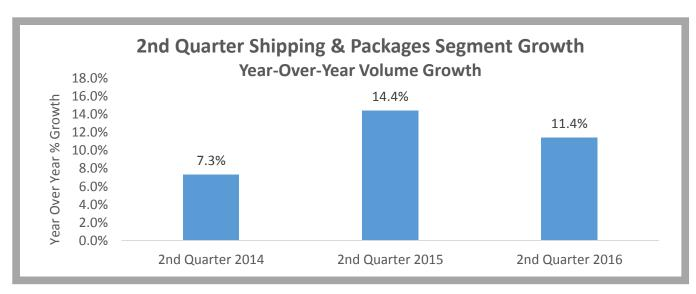


SOURCE FOR USPS OPERATING PROFITS:

2014 & 2015: 2Q 2015 Form 10-Q, pg. 19, table, "Controllable Income", http://about.usps.com/who-we-are/financials/financial-conditions-results-reports/fy2015-q2.pdf

2016: 2Q 2016 Form 10-Q, pg. 16, table, "Controllable Income", http://about.usps.com/who-we-are/financials/financial-conditions-results-reports/fy2016-q2.pdf

E-COMMERCE. Package volume continues to grow, driven by a surge in e-commerce. This growth has bolstered the operating results of the Postal Service.



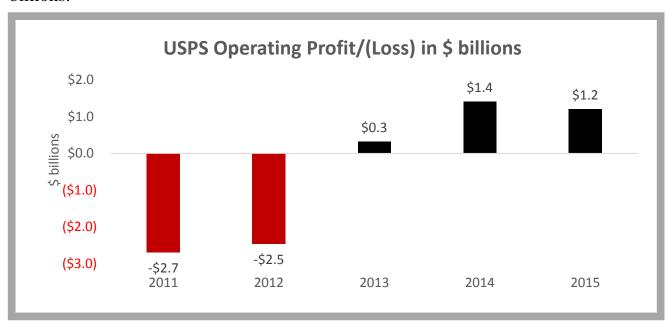
SOURCES FOR SHIPPING & PACKAGES VOLUME GROWTH:

For fiscal year 2014, see 2Q 2014 Form 10-Q, pg. 20, table http://about.usps.com/who-we-are/financials/financial-conditions-results-reports/fy2014-q2.pdf

For fiscal year 2015, see 2Q 2015, pg. 20, table http://about.usps.com/who-we-are/financials/financial-conditions-results-reports/fy2015-q2.pdf
For fiscal year 2016, see 2Q 2016 press release, pg. 2, http://about.usps.com/who-we-are/financials/financial-conditions-results-reports/fy2015-q2.pdf
For fiscal year 2016, see 2Q 2016 press release, pg. 2, http://about.usps.com/news/national-releases/2016/pr16_038.pdf

ANNUAL RESULTS

ANNUAL OPERATING PROFITS/(LOSSES). Highlighted below are the Postal Service's operating profits/(losses) for the years 2011-2015. Figures are reflected in \$ billions.



NOTE:

Operating result for 2013 revenue includes \$1.316 billion of deferred revenue.

SOURCE FOR USPS OPERATING PROFITS:

2011 Operating Profit/(Loss), see table, pg. 21; http://about.usps.com/who-we-are/financials/10k-reports/fy2013.pdf

 $2012-2014\ Operating\ Profit/(Loss), see\ table,\ pg.\ 14;\ \underline{http://about.usps.com/who-we-are/financials/10k-reports/fy2014.pdf}$

2015 Operating Profit/(Loss), see table, pg. 14; http://about.usps.com/who-we-are/financials/10k-reports/fy2015.pdf